GapFinder: Finding Inconsistency of Security Information From Unstructured Text

Hyeonseong Jo[®], Jinwoo Kim[®], Phillip Porras, Vinod Yegneswaran, and Seungwon Shin[®], Member, IEEE

Abstract—Textual data mining of open source intelligence on the Web has become an increasingly important topic across a wide range of domains such as business, law enforcement, military, and cybersecurity. Text mining efforts utilize natural language processing to transform unstructured web content into structured forms that can drive various machine learning applications and data indexing services. For example, applications for text mining in cybersecurity have produced a range of threat intelligence services that serve the IT industry. However, a less studied problem is that of automating the identification of semantic inconsistencies among various text input sources. In this paper, we introduce GapFinder, a new inconsistency checking system for identifying semantic inconsistencies within the cybersecurity domain. Specifically, we examine the problem of identifying technical inconsistencies that arise in the functional descriptions of open source malware threat reporting information. Our evaluation, using tens of thousands of relations derived from web-based malware threat reports, demonstrates the ability of GapFinder to identify the presence of inconsistencies.

Index Terms—Cyber threat intelligence, CTI, inconsistency.

I. Introduction

S THE frequency and sophistication of cyber attacks continue to rise, so too has grown the interest in services that produce cyber threat intelligence (CTI). Recently, several research projects have proposed CTI related frameworks and approaches [16], [21] to automatically analyze and identify advanced attacks. For example, TTPDrill suggested a way to analyze reported attack scenarios and derive possible defense methods automatically [16]. In addition, Liao *et al.* proposed an approach to analyzing indicators of compromise (IOC) automatically, and then used this information to derive efficient methods for understanding diverse attack scenarios [21].

One underlying commonality among these and other proposed CTI methods is a central reliance on publicly available information, such as blog articles, research papers, and security reports. Indeed, the timeliness and accuracy of these CTI methods (including their detection rate and accuracy) are a

Manuscript received December 19, 2019; revised April 26, 2020 and June 2, 2020; accepted June 8, 2020. Date of publication June 19, 2020; date of current version July 27, 2020. This research was supported by the Engineering Research Center Program through the National Research Foundation of Korea (NRF) funded by the Korean Government MSIT under Grant NRF-2018R1A5A1059921. The associate editor coordinating the review of this manuscript and approving it for publication was Prof. Kai Zeng. (Corresponding author: Seungwon Shin.)

Hyeonseong Jo is with the Graduate School of Information Security, School of Computing, KAIST, Daejeon 34141, South Korea (e-mail: hsjjo@kaist.ac.kr).

Jinwoo Kim and Seungwon Shin are with the School of Electrical Engineering, KAIST, Daejeon 34141, South Korea (e-mail: jinwoo.kim@kaist.ac.kr; claude@kaist.ac.kr).

Phillip Porras and Vinod Yegneswaran are with SRI International, Menlo Park, CA 94025 USA (e-mail: porras@csl.sri.com; vinod@csl.sri.com). Digital Object Identifier 10.1109/TIFS.2020.3003570

function of the quality of the web-mined information that they invest. As such, an informed reliance on these services poses an important question: Can one derive a quality metric that captures the consistency and accuracy of the web-mined information used to drive a CTI service? This question is the starting point of our research work.

If we build a CTI system based on open source web content, the most critical consideration is that of establishing, where possible, the correctness of this information. At present, however, automated consistency analysis for the correctness of open information is not seriously considered when a CTI system is built. This paper explores an approach that identifies correctness metrics within the domain of open source intelligence reports regarding malware functional descriptions from security blog crawling systems. For example, consider a crawler that collects information about the Shylock malware from two different security blog sites A¹ and B.² One text segment from site A reports that Initially discovered in February 2011 by security firm Trusteer, Shylock delivers, while another text segment from B reports that The Shylock malware, named after a character from Shakespeare's The Merchant of Venice, was first discovered in September 2011. While both text segments include a Shylock reference, each mentions a different discovery date (February 2011 vs., September 2011). An ideal CTI system would be able to detect the inconsistency, and if possible, determine which discovery date is most likely to be accurate.

Verifying the correctness of information is a challenging research topic, for which some schemes have been proposed [7], [36]-[38] in some text mining domains. However, existing schemes cannot be directly applied to vetting security specific information for the following three reasons. First, these existing schemes focus on verifying the correctness between already-structured (formatted) data (e.g., height of mountain, authors of a book), and they do not apply to evaluating unstructured data. Unfortunately, the open source information used to drive CTI services relies on unstructured web text, written in natural language [13]. Therefore, some specific language processing techniques, such as named entity recognition (NER) and relation extraction (RE), for the cybersecurity domain are needed to extract structured values for security information. Second, security information extracted from unstructured texts still requires additional formalization. If we extract data (e.g., nouns and verbs) from unstructured texts, many different shapes of terms represent the same

1556-6013 © 2020 IEEE. Personal use is permitted, but republication/redistribution requires IEEE permission. See https://www.ieee.org/publications/rights/index.html for more information.

¹ www.scmagazine.com/home/security-news/shylock-banking-malware-candetect-remote-desktops/

²www.ehackingnews.com/2012/08/shylock-trojan-injects-attackers-phone.html

meaning. For example, *email* and *attachment* are different terms, but in terms of the infection method of malware, both terms are based on the same technique, *phishing*. Thus, we need to refine extracted data to normalize their forms or make a dictionary for thesaurus of security terms. Third, while one can derive a thesaurus of some security terms, other relevant terms are more difficult to isolate semantic relations, such as for malware names. Each malware may have several aliases to refer to itself due to the different naming conventions of antivirus (AV) vendors. For example, Conficker worm has been assigned various parallel names from competing teams that published independent analyses: Conficker (by Sophos, ESET), Downadup (by Symantec), and Kido (by Kaspersky). Therefore, we need to understand whether some specific security terms are related to each other.

This paper proposes a systematic approach to detecting inconsistencies in security information from multiple publicly available sources. Our system, GapFinder, deconstructs this problem into three main tasks: (i) the extraction of structured data from unstructured text, (ii) a data refinement process on the extracted data, and (iii) the formulation of semantic connections between malware aliases. First, the graph constructor, consisting of an entity tagger, relation builder, and relation expander, derives security specific structured data from unstructured text with consideration for cybersecurity specific issues. For the extracted data, the graph constructor builds malware graphs, which consist only of relations that contain the same malware name. Second, the data formatter performs a data refinement process on the data within the malware graphs. The data extracted from unstructured text are expressed with diverse shapes of terms to convey similar meanings. To address this issue, the data refinement process normalizes different terms with similar or identical meanings into the same expression. Third, the malware graphs, based on a single malware name, are disconnected from each other. To compare the data in the malware graphs that have different names but indicate the same malware, the alias connector produces connections between malware graphs that have alias relationships, such as between Conficker and Kido.

Our evaluation, using tens of thousands of relations derived from malware threat reports, demonstrates the ability of GapFinder to identify the presence of inconsistencies. First, most of the sources do not cover all aspects of the malware description, requiring one to produce a robust description of the malware through an aggregation of descriptions captured among multiple sources. For example, Locky ransomware uses five infection methods to propagate itself, and at least three sources are needed to capture the full spectrum of its infection methods. Second, many sources have made various claims about the first detection date of malware, diverging from 1 month to 7 months. For example, while four sources claim that Shylock was detected at February 2011, seven sources insist that the malware was discovered in September 2011.

In summary, the contributions of our work are as follows:

• We present GapFinder that derives structured relations from unstructured text about the four main features of malware.

TABLE I

EXAMPLES OF INCONSISTENT CTI REPORT CLAIMS AMONG SOURCES ON THE FIRST DETECTION DATE OF SHYLOCK MALWARE

Source	Part of article
	Initially discovered in <i>February 2011</i> by security
A	firm Trusteer, Shylock delivers web injects into
	victims' browsers and logs keystrokes.
	The Shylock malware, named after a character
В	from Shakespeare's The Merchant of Venice, was
	first discovered in September 2011 and
С	Shylock was discovered in September 2011 and
C	specializes in financial fraud.

TABLE II
THE RELATION-TYPES AND THE ENTITY-TYPES THAT
MAKE UP THE RELATIONS

Relation	Entity	Entity
Exploitation	Malware	CVE
Infection	Malware	Method
Target	Malware	Platform
Detection	Malware	Date

- GapFinder addresses the inconsistency between any forms of entities, structured or unstructured text, by inferring common terms for different words with similar or equivalent meaning.
- We evaluate GapFinder against 470K security reports and find many inconsistencies in the four main features of malware.

II. MOTIVATION AND TERM DEFINITION

A. Motivating Example

As cybersecurity incidents continue to grow in both volume and sophistication [17], defenders now regularly respond to these incidents with the publication of CTI reports. CTI reports capture what is known about an incident, commonly from a defensive perspective. Several previous studies have used these reports to extract IOCs (e.g., malware signatures, botnet IPs) [3], [21] or to develop automated and context-aware CTI analytics [16]. While CTI analytics operate under the assumption that the information within a report is accurate, report providers (websites) do not guarantee the correctness of their reports.

Table I presents parts of articles posted on three cyber-security sources regarding when the Shylock malware was first identified. While source A claims that Shylock was first detected in February 2011, sources B and C assert that this malware was first discovered in September 2011. In this paper, we explore an automated approach to detecting inconsistencies such as this in competing CTI reports.

B. Term Definition

Before the methodology in this paper is presented, let us first define several key terms.

Definition 1 (Entity): An entity is something that has its own identity. We consider only the entities classified as one of the five types shown in Table II.

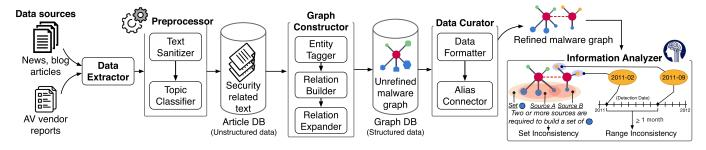


Fig. 1. The architecture of GapFinder.

Definition 2 (Relation): A relation is an ordered pair of the form (entity, entity), and the relation-type depends on the types of entities constituting the relation, as shown in Table II. A relation extraction is the task of extracting the semantic relationships between entities from unstructured text on the Web, more specifically on cybersecurity related websites (we call them *sources*).

Definition 3 (Malware Graph): A malware graph is a graph describing the behavior of malware in terms of the relation-types defined in Table II. For each relation, the two entities become nodes, and the relation between the two entities becomes an edge. A malware graph consists of one common node that refers to malware, and nodes that refer to other types of entities. The edge between the nodes has two attributes: the relation-type, and the source from which a relation is extracted.

III. SYSTEM DESIGN

Figure 1 illustrates the overall architecture of GapFinder, which consists of five main components: (1) data extractor, (2) preprocessor, (3) graph constructor, (4) data curator, and (5) information analyzer, and two databases for storing different types of data. We first present the overall workflow of GapFinder, followed by a description of each component.

A. Overall Workflow

Let us consider the following real-world example involving the extraction of Dyre malware security relations, and the detection of inconsistencies among these relations. Figure 2 (read from top to bottom) provides a visual representation of the workflow and components. First, the data extractor crawls publicly available security related websites, and inputs the fetched content into the preprocessor, which performs text sanitization and applies a security-topic classification algorithm to validate that the article is relevant to cybersecurity (step 2: Preprocessor). Next, the relevant text is processed by the graph constructor, which derives structured relations from the text for some relation-types. Here, two types of relations, infection and detection, are extracted. The graph constructor then constructs the malware graphs based on the malware names (first entity of relation), Dyre and Dyreza. (step 3: Graph Constructor). Next, the data formatter normalizes the format of the nodes for the malware graphs (step 4-1: Data Formatter). For example, "June" in the Dyre malware graph is normalized into "2014-06." The alias connector is then applied, linking

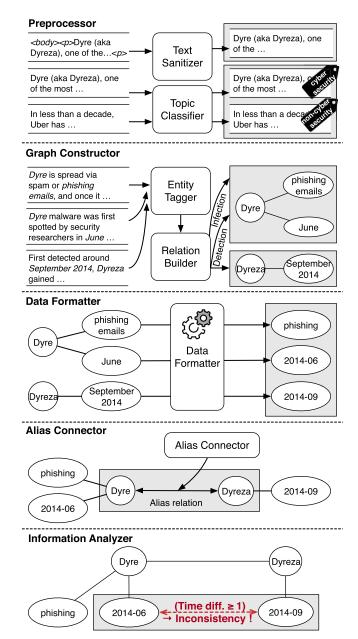


Fig. 2. The overall workflow of GapFinder. The gray boxes correspond to the output of each component.

malware nodes that have different names but appear to indicate the same malware (step 4-2: Alias Connector). Because Dyre malware is also known as Dyreza and Dyzap [25],

TABLE III
A DATASET OF UNSTRUCTURED TEXT

Article time-span	Jan. 2001 \sim Dec. 2018
# of sources	119
# of articles	474,093
# of sentences	10,516,004

these different names should be linked to each other (to compare the nodes on different malware graphs). Finally, the information analyzer finds an inconsistency between nodes of the same type in the connected malware graphs (step 5: Information Analyzer). Here, the two date nodes, "2014-06" and "2014-09," make different claims about the detection date of Dyre. According to the inconsistency definition for the detection date of malware, we can infer that there is an inconsistency between these two date nodes.

B. Data Extractor and Preprocessor

- 1) Data Extractor: The data extractor is essentially a crawler designed to collect articles from a set of cybersecurity websites. For each website, it explores all available links. Table III shows a summary of our collected dataset. The data extractor crawled roughly 474K articles from 119 sources, and the publication dates of the articles ranged from January 2001 to December 2018.
- 2) Preprocessor: The content of each article scraped in the data extractor includes many noisy characters (e.g., HTML tags, hyperlinks). To extract clean text, a text sanitizer is applied, which isolates the text using a set of regexes.

A second preprocessing step performs topic validation to ensure that articles that enter the dataset are indeed cybersecurity related. Although we choose cybersecurity websites as crawling targets, it is possible that the main topic of a published article is not security. Thus, we designed a topic classifier to sift out non-cybersecurity articles from our data. The topic classifier operates in two phases: (1) word representation, and (2) article classification. First, it trains a Doc2Vec model [20] with the headlines of the collected articles. The Doc2Vec model, which is a word embedding algorithm, generates vector representations of sentences based on the words in the sentences, and places sentences with similar meaning close to each other in a vector space. Because the headline implies the main idea of an article, it is the most appropriate sentence for classifying the article. To obtain a more accurate Doc2Vec model, we removed digits and stop words that had little meaning (e.g., "is," "the") from the headlines. Next, the topic classifier runs a support vector machine (SVM) to classify cybersecurity related pages. Here, to train an SVM model, we used the vector representations of 300 cybersecurity and 300 non-cybersecurity articles as features, and tested the model with another 600 articles (300 articles for each case). The validation showed that the classification provided high precision (94%) and recall (95%). With this approach, we removed approximately 54K non-cybersecurity articles. Finally, the articles classified as the cybersecurity are stored in the article DB, and are used as the input for the graph constructor.

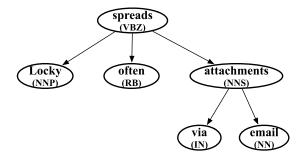


Fig. 3. The output of NLP tasks on the sentence "Locky often spreads via email attachments." The value in parentheses indicates the PoS tag of the word

C. Graph Constructor

Through the data extractor and the preprocessor, GapFinder collects large volumes of security related sentences. As these extracted sentences are unstructured data, they must be structurally normalized prior to processing. To do this, one could consider leveraging existing information extraction (IE) techniques [1], [2], [10], [15], [24], [35]. However, these techniques are not ideally suited to addressing the domain specific nature of information that arises in the cybersecurity domain. While there are some approaches [18], [19] that extract security-relevant information using existing IE techniques [10], Liao et al. showed that a direct application of these techniques led to low classification performance in terms of precision (around 70%) and recall (less than 50%) [21]. Thus, we designed the graph constructor, consisting of the entity tagger, relation builder, and relation expander to derive structured data from unstructured text with consideration for security specific issues.

1) The Relation-Types to Be Addressed in This Work: We focus on extracting structured data about the five most mentioned malware features in the articles. To determine the malware features, we group the verbs, which are placed adjacent to malware names in sentences, into several clusters based on the semantic similarity between the verbs. This approach was derived from the observation that the verbs placed between the subject of action (i.e., malware) and the object of action are mainly used to describe the type of action.

We first construct a malware dictionary, consisting of 398 well-known malware names, based on the Wikipedia pages belonging to the Malware category and all its sub-categories. We then perform a dictionary lookup on the sentences stored in the article DB to find sentences containing the malware names. Second, for the filtered sentences, we identify the verbs that are grammatically closest to the malware name through two natural language processing (NLP) tasks: part-of-speech (PoS) tagging and dependency parsing. The PoS tagging determines the PoS of words, and the dependency parsing represents the grammatical structure of sentences. Figure 3 shows the output of NLP tasks on the sentence "Locky often spreads via email attachments." From the malware name "Locky," we move toward the parent word until the word whose PoS tag is the verb (e.g., VB, VBZ) is first detected. Here, we derived the verb "spreads" from the sentence. Finally, we perform word clustering to group the identified verbs with similar meanings.

TABLE IV
THE RESULT OF WORD CLUSTERING BASED ON THE SEMANTIC SIMILARITY BETWEEN THE VERBS

Cluster (Topic)	Frequency	Cluster words
Reporting	4,815	said, says, reported
Detection	3,819	found, discovered, seen
Infection	1,973	spread, spreading, distributed
Exploitation	1,349	exploit, exploited, leveraged
Target	1,097	targeted, aimed, affected

To be specific, we train a Word2Vec model [23] with the words in the cybersecurity articles. The trained model places the words that share similar contexts and semantic meanings in adjacent positions. We then use the vector representation of each verb as a feature, and determine K, the number of clusters, using the average silhouette method [27].

Table IV shows the five largest clusters in terms of the frequency of verbs belonging to the same cluster and the top three verbs belonging to each cluster. The topics of these clusters are assigned based on the verbs that belong to each cluster. The largest cluster is related to the reporting topic, which includes the verbs that most often appear in quotes. However, it is obviously not related to malware features. On the other hand, the remaining four clusters address malware features: (1) the first detection date of malware, (2) the infection methods used by malware, (3) the CVE identifiers related to malware, and (4) the target platforms of malware. Thus, we focus on extracting structured data on the remaining four clusters.

2) Entity Tagger: Traditional IE systems [26], [31], [34] perform a two-phase process to derive structured data from unstructured text. First, the NER model annotates the entity type of the words in a sentence. Second, the RE model determines the semantic relationships between a pair of entities recognized by the NER model. Likewise, we start by recognizing the entities of interest, defined in Table II, from the sentences stored in the article DB. To do this, we develop a cybersecurity specific entity tagger based on a well-known NER model [10] and also integrate a coreference resolution module tailored for the cybersecurity domain.

The NER model based on the conditional random field (CRF) assigns a sequence of words to one of the following labels: (1) MW (malware), (2) CV (CVE identifier), (3) IM (infection method), (4) TP (target platform), (5) DA (date), and (6) O (others). For example, as shown in Figure 4, given the input sentence, the words "Ramnit" and "emails" are annotated with MW and IM, respectively, and others are annotated with O. Just like any other classifier, the NER model uses several criteria to distinguish the entities of our interest from the other entities. Two simple examples of entity-distinguishing criteria are 1) whether the first letter of the word is capitalized, and 2) what the words are before and after the current word. In cybersecurity articles, the first letter of a malware name is usually capitalized, and a malware name is usually located before the types of malware (e.g., trojan, botnet) or the word "malware."

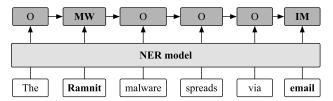


Fig. 4. The NER model that assigns a sequence of words with one of the labels (MW, CV, IM, TP, DA, and O).




Fig. 5. The process of coreference resolution with a real-world example.

A generic NER model often misclassifies a malware entity as O if it does not consider the malware's pronouns. For example, as shown in Figure 5, after the malware "Dridex" is mentioned at the beginning of the article, the malware type "Trojan" is used as a pronoun to refer to it. However, a generic NER model does not recognize "Trojan" as MW even though it indicates the malware entity "Dridex." As a result, while "Dridex" is annotated with MW, "Trojan" is annotated with O. This misclassification prevents the appearance of new entity pairs that may form a MW-DA relation.

To address this issue, we design a coreference resolution algorithm that is tailored to the cybersecurity domain. From the beginning of the article, (1) we look for a malware's proper noun, labeled with MW, by the NER model. (2) We then look for a noun that indicates a malware type within three words back and forth around the malware name found in (1). Currently, we consider four well-known malware types (i.e., trojan, worm, botnet, and ransomware). If there is no word indicating a malware type, the word "malware" is used by default. From our observation, after the first occurrence of a malware name in an article, the type of malware found in (2) is typically used to refer to the malware. Thus, (3) if the malware type appears after the sentence containing a malware name, it is replaced with the malware name, and the label is also modified from O to MW. As shown in Figure 5, "Trojan" is replaced with "Dridex," and the label of "Trojan" is modified from O to MW.

3) Relation Builder: The goal of an RE model is to extract the semantic relationships between the entities recognized by an NER model. However, existing RE models [8], [32] do not verify the labels of entities, which could lead to the extraction of malware-irrelevant relations such as (Huawei, 1987). To address this issue, we introduce a relation builder that performs the verification of entity labels before extracting the structured relations among the entities.

We observed that some words indicating IT companies (e.g., Huawei, OpenDNS) were annotated with MW, but they should have been annotated with O. To rectify the incorrect

TABLE V
THE FIVE WORDS CLOSEST TO "DYRE" AND "HUAWEI"
IN THE WORD2VEC MODEL

Dyre (Distance)	Huawei (Distance)
Dridex (0.90)	ZTE (0.88)
Neverquest (0.86)	Huaweis (0.65)
TrickBot (0.86)	Lucent (0.65)
Zbot (0.85)	Motorola (0.64)
Vawtrak (0.84)	Nokia (0.64)

labeling, we perform K-means clustering [14] with the vector representations of the entities annotated with MW. Our intuition is that the words indicating malware names and non-malware names are used in different contexts in cybersecurity articles.

Table V shows the five words closest to "Dyre" and "Huawei" in the Word2Vec model. While the words related to Dyre are malware names, most of the words related to Huawei are the names of IT companies. Using this feature, we perform K-means clustering to partition the entities annotated with MW into two clusters, malware and non-malware, and modify the labels of the entities that are clustered as non-malware with O. With this approach, we corrected many erroneous labels of malware irrelevant entities, such as the names of IT companies and the names of hackers.

Then, the RE model assigns the relations between verified entities with one of the following types: (1) exploitation, (2) infection, (3) target, (4) detection, and (5) others. For example, a pair of entities (Ramnit, email) in Figure 4 is annotated with the Infection type. The syntactic and lexical feature set for classification is taken from the previous works [24], [26], [32], [34], and some of them are presented below.

- (Syntactic) Lemmas of words in the dependency path.
- (Syntactic) Sequence of dependency labels in the dependency path connecting the heads of the entities.
- (Lexical) PoS tags of the words in a sentence.
- (Lexical) Sequence of words between the entities.

4) Relation Expander: Generally, since multiple malwares are mentioned in a single cybersecurity article, our entity tagger and relation builder focused on extracting relations between entities mentioned in the same sentence. However, AV vendor reports mainly deal with a single piece of malware throughout the report. Thus, the first entity (malware) of the relation defined in Table II is predetermined in a single report. By finding a second entity of interest (one of CV, IM, TP, and DA) within a report, we can build relations between the entities even if they do not appear in the same sentence.

Figure 6 shows an example of AV vendor reports [33] and how the relation expander works. A report usually consists of three divisions: (i) title, (ii) structured data, and (iii) unstructured data. The title is the name of malware to be described throughout the report. From this, we extract the first entity of relations. However, most vendors name malwares with detailed malware information, such as target platform (e.g., w32, Linux) and malware type (e.g., trojan, ransom). To obtain only a malware family name, we designed an algorithm based on the observation that there is a somewhat

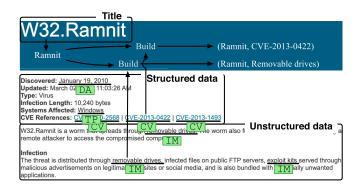


Fig. 6. An example of AV vendor reports, and the process of relation expansion.

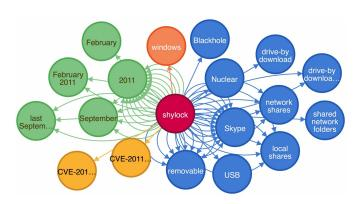


Fig. 7. Unrefined Shylock malware graph.

unified order of naming malware among AV vendors: target platform (P) is placed first, followed by malware type (T), family name (F), and variant version (V) (the details are shown in Appendix). We next derive the second entities from structured and unstructured data. Since the structured data is composed of a *property:value* pair, we directly read the values of the property and annotate them with proper entity-types. For unstructured data, the entity tagger annotates all words in sentences with one of the entity-types. Finally, we build relations between the malware name and the words annotated with one of the entity-types (CV, IM, TP, and DA). For example, an exploitation relation (Ramnit, CVE-2013-0422) would be formed between "Ramnit" in the title and "CVE-2013-0422" annotated with CV.

5) Malware Graph Generation: For the extracted relations from the relation builder and relation expander, the graph constructor builds the malware graphs based on the relations of our interest and stores them into the graph DB, which is used as the input for the data curator. For each relation, two entities become nodes, and the relation between the two entities becomes an edge in the graph. If there is more than one relation consisting of the same entity pair, multiple edges are created between a single pair of nodes.

Figure 7 shows an example of malware graphs. The node color indicates the type of entity: red for malware, blue for infection method, orange for target platform, yellow for CVE identifier, and green for date. The attributes of the edges are omitted to improve the visibility of the graph.

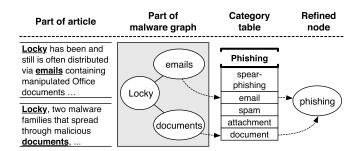


Fig. 8. The data refinement process to make different words with a similar meaning into the same representation.

D. Data Curator

There are two challenges to be tackled before finding data inconsistency in malware graphs. First, while the data used in existing truth discovery studies [38], [39] follow a specific format, the nodes of the malware graphs are raw data that require a form of normalization. Some node types have different shapes to indicate similar or equivalent meanings. Therefore, these semantically similar nodes should be refined with the same representation. Second, since malware graphs are disconnected from each other, the nodes on different graphs cannot be compared with each other. However, some malwares are referred to by a number of different names, which are independently derived by AV vendors. Therefore, an additional process is required to compare nodes from different malware graphs that refer to the same malware. We now present a data curation process to address these challenges.

1) Data Formatter: The data formatter performs data refinement to create common expressions for all nodes with similar or identical meanings. From our observation, there are two types of nodes that need to be refined: (i) infection method, and (ii) date. Since the CVE identifier has a standard format, and the target platform is one of a finite number of operating systems, no additional data refinement process is required.

Figure 8 shows a part of the Locky malware graph, consisting of two infection relations, (Locky, emails) and (Locky, documents). While the two infection method nodes are different words, in a broad sense, they mean the same infection technique "phishing," shown in the upper left sentence of Figure 8. Therefore, we need to refine different words with a similar contextual meaning into a single representation.

To do this, we first classify infection methods into six categories: (1) phishing, (2) network, (3) removable (device), (4) exploit (kit), (5) social, and (6) drive-by (download). We then build the category tables with the five words closest to each category in the Word2Vec model. For each infection method node stored in the graph DB, if it corresponds to one of the words in a category, it is replaced with the category to which the word belongs. To consider the case where the node is used in plural form, we normalize the node into its base form using lemmatization. From the data refinement, both the words "emails" and "documents" belonging to the Phishing category are transformed into the same word "Phishing," shown in Figure 8.

Second, there are various ways to express time information. For example, time could be expressed with a relative (e.g., last

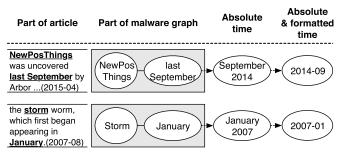


Fig. 9. The two-phase data refinement process to obtain absolute and formatted date nodes. The date in parentheses of article indicates the date of writing.

September) or absolute expression (e.g., September 2014). The year could also be omitted, or the month could be abbreviated (e.g., January to Jan). Therefore, to compare the date nodes of the malware graphs, we need to make unrefined date nodes into absolute and formatted time expressions.

Figure 9 shows a two-phase process to obtain absolute and formatted date nodes. First, the data formatter computes the absolute times of unrefined date nodes (we call them input) through the time expressions contained in the inputs. For example, the word "last" in the input "last September" indicates the most recent past "September" from the date of writing. Here, since the date of writing is April 2015, "last September" should be September 2014. If the date node does not contain the year information, we consider that the year of the node is the same as the year of the date of writing. For example, as shown in the Figure 9, the input "January" is transformed into "January 2007" with reference to the year of the date of writing (2007-08). Second, the data formatter modifies the absolute time expression into a formatted one (i.e., yyyy-mm) using the predefined rule set [4]. Finally, we get the absolute and formatted date nodes, "2014-09" and "2007-01," from "last September" and "January," respectively.

2) Alias Connector: While most entities around us are distinguished by a unique name (e.g., company, person), malwares commonly have many aliases due to the different naming conventions of AV vendors. This feature prevents the nodes related to the same malware from being compared to each other, since malware graphs are separated based on malware names. For example, according to the Conficker Wikipedia page, Downadup is another name for Conficker. However, as shown in the bottom of Figure 10, the nodes in the two graphs cannot be compared with each other (i.e., 2008-10 vs., 2008-11). To address this problem, we need to connect the malware graphs with different names indicating the same malware.

Figure 10 shows the procedure for linking different malware graphs. (1) We first extract (malware, malware) pairs that have alias relations from the Web. Here, we use the malware dictionary constructed from malware related Wikipedia pages (see in Section III-C) as the data source. Since the pages mainly consist of two data structures: (*i*) unstructured data (i.e., body section), and (*ii*) structured data (i.e., infobox), we apply different methods to extract alias relations depending on the data structure. For the unstructured data, we leverage

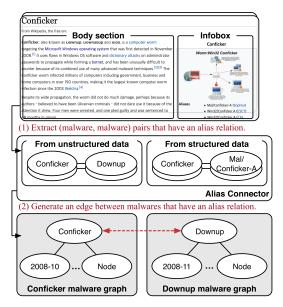


Fig. 10. The procedure for linking different malware graphs.

our graph constructor since the entity tagger could recognize the malware name in unstructured text. Moreover, most alias relations are represented with some limited phrases such as "also known as", "called", and "named." This distinctive feature enables the relation builder to extract alias relations more effectively. For example, an alias relation (Conficker, Downup) is extracted from the part of the sentence "Conficker, also known as Downup, ..." on the Conficker page. For the structured data, alias relations are obtained by mapping the title of a Wikipedia page (i.e., malware name) into the values corresponding to "Aliases" in the infobox of the page. For each alias relation, (2) the alias connector generates an edge between two malware entities that have an alias relation (red dotted line in Figure 10).

E. Information Analyzer

After refining the nodes and linking between malware aliases, the information analyzer detects whether data inconsistency exists or not for each connected malware graph. If there is only one correct and definite answer to a question, we can easily define an inconsistency: If two answers are simply different for the same question, there is an inconsistency between these two answers. For example, consider the following question: "Where is the capital of the United States?" If one receives two different answers, for example, Washington DC and New York, detecting the inconsistency is straightforward. However, this simple comparison cannot be directly applied to the cybersecurity domain for two reasons: (i) multiple truths, and (ii) the uncertainty of truth.

First, most malwares use two or more infection methods to compromise benign hosts and target two or more operating systems. For example, Conficker spreads via removable media and network shares [9]. Therefore, it is difficult to determine if there is an inconsistency even though each node is different. Second, since AV vendors conduct independently analyses and do not share their findings with each other, the first detection dates of a malware outbreak may vary from vendor

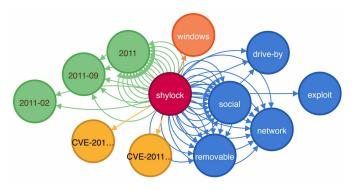


Fig. 11. Refined Shylock malware graph.

to vendor. Therefore, there is no definite correct answer for the detection date. To address these matters, we introduce two types of inconsistencies: (i) set inconsistency for exploitation, infection, and target relation and (ii) range inconsistency for detection relation with the example malware graph in Figure 11, which has completed the data curator step.

Set inconsistency refers to a situation in which two or more sources are needed for the construction of the base set of a specific edge-type. First, we build the base sets for each edgetype. Our work defines the union of nodes belonging to a specific edge-type as the base set for that type. For example, in Figure 11, the base set of infection-type is composed of five nodes: removable, network, social, drive-by, and exploit. For each edge-type, we then remove the nodes covered by the source that accounts for the largest proportion of the base set and check if there are any remaining nodes in the base set. If the base set is not empty, it means that at least two sources are required to construct the base set. In the example above, Threatpost, which accounts for the largest proportion of the base set for infection-type, covered four infection methods. However, the fact that Shylock malware uses an exploit kit is only mentioned by SecurityWeek. Therefore, we consider that there is a set inconsistency in the Shylock malware graph.

Range inconsistency refers to a situation where there are one or more date nodes with a time difference of at least one month from a base date (we call them inconsistent dates). First, we select the base date from all date nodes. Our work defines the date node with the highest degree as the base date. However, a base date that contains only year information (e.g., 2011) makes it difficult to find out the inconsistency between the nodes that have month information (e.g., 2011-02 vs., 2011-09). Therefore, we also consider whether the date node contains month information when selecting the base date. As a result, the "2011-09" node becomes the base date in Figure 11. We then check whether each date node has a time difference of more than a month from the base date. In the example above, since the time difference between the "2011-02" node and the base date is seven months, we consider that there is a range inconsistency in the Shylock malware graph.

IV. EVALUATION

A. Dataset

To train the graph constructor, we first construct a ground truth dataset by manually annotating the entities and their

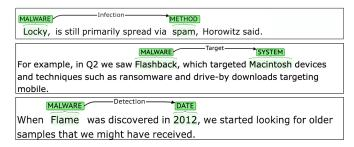


Fig. 12. Examples of annotated sentences.

TABLE VI
DATASETS OF STRUCTURED RELATIONS

Traini	ng set	Extracted set		
Relation-type	# of relations	Relation-type	# of relations	
Exploitation	158	Exploitation	2,894	
Infection	663	Infection	6,390	
Target	186	Target	13,933	
Detection	789	Detection	23,204	
Total	1,796	Total	46,421	

relations defined in Section II-B. To do this, for each relationtype, we randomly extract 1,000 sentences that contain the verbs presented in Table IV from the article DB, which is likely to contain relations within the sentences. For each sentence, we employed five computer science graduate students to manually annotate the sentences based on references made to the following entity types: 1) describes a malware, 2) references a CVE, 3) discloses a method, 4) identifies a platform, and 4) references a date. In addition, the students were asked to produce relation connections, as shown in Figure 12. Disagreements in these manually produced annotations were subsequently resolved through a majority vote.

Table VI shows the training dataset (i.e., ground truth) used for training the graph constructor and the dataset extracted from the graph constructor.

B. Landscape

GapFinder extracted four types of structured relations from unstructured text, and constructed malware graphs for each malware. Table VII presents the five largest malware graphs in terms of the degrees of malware nodes. In general, we observed that the greater the impact of malware on individuals and communities (either by its spread or its potential harm), the greater the number of articles about the malware found by our crawler. In addition, the larger the number of articles found for a given malware, the likelier it was that structured relations on the malware would be derived. Therefore, the scale of a malware graph seems predictive to the potential social impact of that malware. For example, Stuxnet, which targeted industrial control systems, and Conficker, had a great impact on society, were ranked in the top five malware graphs.

Table VIII shows the top five nodes with the highest degree for three types of nodes. Among the CVE-type nodes, CVE-2012-0158 is involved with the largest number of malwares (e.g., Zbot, NetTraveler). In addition, all CVE identifiers have high CVSS scores above 9.0. The common vulnerability

TABLE VII

THE FIVE LARGEST MALWARE GRAPHS IN TERMS
OF THE DEGREES OF MALWARE NODES

Malware graph	Stuxnet	Conficker	Zeus	Locky	WannaCry
# of degrees	510	314	310	210	147

TABLE VIII THE TOP FIVE NODES WITH THE HIGHEST DEGREE FOR THREE TYPES OF NODES

CVE	% of nodes	Method	% of nodes	Platform	% of nodes
2012-0158	4.2	Phishing	51.3	Windows	40.6
2012-0507	2.1	Social	13.8	2000	13.9
2011-3544	2.0	Exploit	11.1	Server 2003	13.5
2012-0507	1.9	Removable	9.0	XP	11.6
2017-0199	1.9	Network	7.4	7	3.9

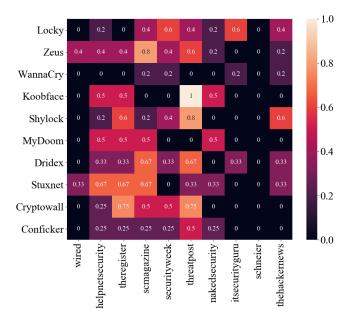


Fig. 13. The heatmap of Jaccard similarity between the base sets of the ten malware samples and the infection methods of these malware samples mentioned in the ten sources.

scoring system (CVSS) [11] measures the severity of a CVE identifier with a score between 0.0 and 10.0 (higher is more critical). Among the method-type nodes, *phishing* was used by the largest number of malwares. In fact, *email* have the largest proportion of infection methods mapped to *phishing* (by the data formatter), followed by *spam*. Finally, the Windows family occupied the top five positions of the target platforms. The word "Windows" accounts for the largest proportion (40.6%), meaning that most articles do not precisely identify the susceptible target platforms down to their specific OS versions.

C. Understanding Inconsistency

GapFinder found several data inconsistencies among the malware graphs. Here, we describe the forms of data inconsistency that were illuminated through this process.

1) Set Inconsistency: Figure 13 illustrates the heatmap of Jaccard similarity between the base sets of the ten malware samples and the infection methods of these malware samples mentioned in the ten sources. Jaccard similarity is used to

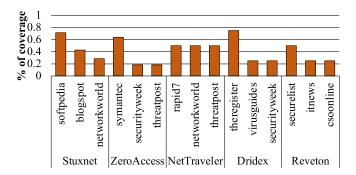


Fig. 14. The coverage of sources on the base set of given malware samples in terms of exploitation relation.

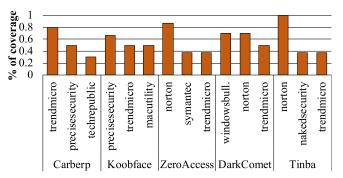


Fig. 15. The coverage of sources on the base set of given malware samples in terms of target relation.

measure the similarity of two sets, where the similarity is in a range between 0 and 1. The value placed at (x, y) in the heatmap indicates how much the infection method set on the y-axis source covers the base set of the x-axis malware. The higher the value, the higher the coverage. GapFinder identified set inconsistencies in the nine malware samples, except for Koobface. No source covered the base set of these malware families single-handedly, and at least two or more sources are required to construct the base set of the malware samples. For example, the base set of Locky ransomware consists of five infection methods, and at least three sources (i.e., securityweek, scmagazine, and zdnet) are required to fully describe Locky's base functionality. Alternatively, the site, Threatpost, covers the base set of Koobface functionality (1.00 in Koobface row and threatpost column in Figure 13).

Figure 14 and 15 show the coverage of the top three sources dealing with the base set of malware samples in terms of exploitation and target relations. No source mentions all CVEs related to these malware samples. Even the source covering the largest proportion of the base set mentions only 62.0% of the base set on average. For example, ZeroAccess needs exactly three unique sources to cover the base set. The CVEs that each source refers to are not mentioned in any other sources. In the case of target relation, on average, the sources covering the largest proportion of the base set addressed more than 80.1% of the base set.

2) Range Inconsistency: Figure 16 shows the distribution of date nodes, including a base date and inconsistent date nodes, for ten malware graphs where range inconsistencies were found. For the first six malware samples, the inconsistent dates, which differ by one month from the base date (|x| = 1),

account for the largest proportion of the total inconsistent dates. On the other hand, for the last four malware samples, the inconsistent dates are far from the base date (|x|=2 or $|x|\geq 3$). For example, in the case of Ramnit malware, while the base date is April 2010, two different inconsistent dates are January 2010 and July 2010. They were extracted from the sites Symantec and PCingredient, respectively. The malware graph with the longest time difference between the base date and inconsistent dates was Shylock malware: February 2011 versus September 2011.

D. Case Study

In this subsection, we perform case studies on the data inconsistencies that GapFinder found.

1) Set Inconsistency:

a) Use Case 1 (Inconsistency in CVE identifiers): Figure 17 shows a part of Stuxnet malware graph consisting of exploitation relations. Through the multiple edges between the nodes "Stuxnet" and "CVE-2010-2568," we determined that various sources mentioned that Stuxnet leverages CVE-2010-2568. However, Stuxnet actually uses a large number of CVEs, which are only extracted from a few sources. For example, the fact that Stuxnet uses CVE-2008-4250, which is also used in Conficker botnet, was only collected from one source. This kind of inconsistency between sources makes it difficult to analyze the relationship between malwares and CVEs. For example, if we had not collected the articles of the marcoramilli (a blog source), we would not have noticed that Conficker, which appeared in November 2008, and Stuxnet, which appeared in June 2010, employed the use of a common CVE vector.

b) Use Case 2 (Inconsistency in infection methods): The Shylock malware spreads itself via five infection methods. While three infection methods are mentioned in many sources, drive-by downloads were addressed in two sources, and infection via exploit kit was addressed in one source. We observed that, like other aspects of malware behavior, the depth and breadth of this information varies from source to source. Therefore, when analyzing malware behavior, we should consider multiple cybersecurity sources to offset the information that some sources do not cover.

2) Range Inconsistency:

a) Use Case 1 (Inconsistency in the same source): Most range inconsistencies arise between dates mentioned in different sources. However, even within articles from the same publisher (e.g., from The Register), we found different claims (i.e., 2013-08 vs., 2013-09) regarding the detection date of Cryptolocker, shown in use case 1 of Table IX. Most previous studies on truth discovery [6], [12], [36] find trustworthy information using the following approach: (i) the history of a source in producing reliable information results in an increasing reputation metric for judging credibility, (ii) the larger the number of credible sources that repeat an assertion, the greater the probability is that the assertion is accurate. However, the presence of inconsistency in the same source makes it difficult to apply existing truth discovery approaches to the cybersecurity domain, which could be an open challenge.

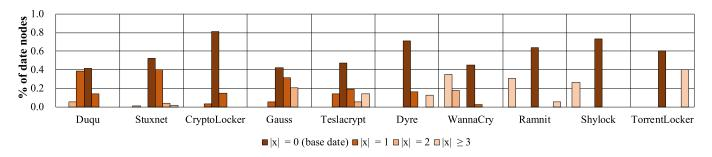


Fig. 16. The distribution of date nodes for ten malware graphs. The x in the legend is the time difference between a base date and inconsistent date nodes.

TABLE IX
THE THREE USE CASES RELATED TO RANGE INCONSISTENCY

Use case	Malware	Date	Example sentence containing (malware, date) relation
1	1 CryptoLocker	2013-08	[Cryptolocker] is a rather unpleasant strain of malware, first spotted in [August], that
1	CryptoLocker	2013-09	[CryptoLocker] first surfaced in [September 2013], with P2P ZeuS (aka Gameover ZeuS)
2	2 Shylock	2011-02	Initially discovered in [February 2011] by security firm Trusteer, [Shylock] delivers web
2		2011-09	[Shylock], a threat first observed by Trusteer in [September 2011], was named after a
	Dyre	2014-06	[Dyre], also known as Dyreza, is a banking Trojan that was first seen around [June 2014].
3	Dyreza	2014-07	[Dyreza], which first appeared in [July 2014], is also capable of exploiting Chrome,
		2014-09	First detected around [September 2014], [Dyreza] gained notoriety for its ability to bypass

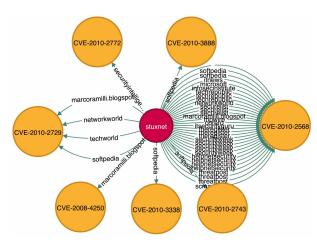


Fig. 17. A part of Stuxnet malware graph consisting of exploitation relations.

b) Use Case 2 (Inconsistency in citation to the same AV vendor): The use case 2 of Table IX shows the excerpts from two articles citing the comments of AV vendors to describe the first detection date of Shylock malware. The problem is that two excerpts cite the same AV vendor (Trusteer), but the time difference between the dates they claim is seven months (i.e., 2011-02 vs., 2011-09). According to Trusteer, the object of the citation, [29], Shylock malware was first discovered in September 2011, which is also the base date of the malware. Then, the first excerpt misquotes the AV vendor, Trusteer. This also shows that trustworthy information would be better found in more specialized sources in the cybersecurity domain.

c) Use Case 3 (Inconsistency between malware aliases): The use case 3 of Table IX shows why the alias connector is needed to find data inconsistency. From the connected malware graph between Dyre and Dyreza, we found three different claims about the detection date of the malware

(i.e., 2014-06 vs., 2014-07 vs., 2014-09). In addition to the malware names, there are numerous terms indicating the same meaning in the cybersecurity domain. For example, there are abbreviations such as EK for exploit kit, IE for internet explorer. Therefore, a cybersecurity specific dictionary is required to scale up malware graphs to more general cybersecurity graphs.

V. DISCUSSION

As we designed our inconsistency checking system, we addressed many language-specific issues to improve its overall accuracy. However, areas for further improvement remain. First, our focus has been on identifying data inconsistency within malware-focused information sources. However, as shown in prior work [8], there arise inconsistencies between versions for the same vulnerable software name. There may be inconsistencies within the various contexts of the cybersecurity related information. In future work, we will seek to expand the scope of relation-types.

Second, we tentatively defined the base date and set as truth. However, the union of nodes (i.e., base set) and the node with the largest number of degrees (i.e., base date) may not be correct. If a malicious source indiscriminately posts misinformation, the answer may be different. To address this issue, there are some ways to determine the truth from nodes, such as through a reputation-based weighting scheme. Future work will need to consider this issue.

Finally, since existing truth discovery studies are based on structured or formatted data, the data itself contains no noise. However, since our work found data inconsistencies existing in unstructured text, it is inevitable to avoid noises generated during relation extraction. Therefore, while we filtered out noisy relations to a substantial degree, there remains a need to refine the extracted relations.

VI. RELATED WORK

A. Cyber Threat Intelligence (CTI) With Open Information

Recently, researchers have proposed ways of automatically finding/understanding cyber threats with publicly available information, such as blog articles and CVE descriptions. Sabottke et al. proposed the mining of tweets related to cyber attacks as a means of designing a real-world early warning system for identifying new exploits [28], and Zhu et al. presented FeatureSmith that generates feature sets for detecting Android malware via text-mining natural language reports [40]. Liao et al. [21] and Catakoglu et al. [3] proposed an automated system for extracting IOCs (e.g., IPs, MD5 hashes) from unstructured text sources. Husari et al. presented an automated, context-aware analysis system for CTI [16]. Our work is orthogonal to the previous works, since our system checks the inconsistency of public information before the previous works use the information. As seen in Section IV, there are many inconsistencies among publicly available information. Our work could improve on the previous works in obtaining more trustable sources.

B. Relation Extraction for Cybersecurity

There have been some works that extracted cybersecurity relations from unstructured text [18], [19], [22]. Joshi *et al.* presented an automatic framework that generates relations between cybersecurity concepts and vulnerability descriptions based on supervised learning [19]. McNeil *et al.* [22] and Jones *et al.* [18] applied a bootstrapping method to derive cybersecurity relations. While the previous works showed the possibility of relation extraction in the cybersecurity domain, they did not consider the relation extraction in a large-scale environment. Generally, a data correction step, either by manual [30] or semi-automatic methods [5], is required to rectify the misclassified entities and relations in a large-scale environment. Our work derived tens of thousands of relations from 470K articles and proposed a methodology for correcting the misclassified entities and relations.

C. Fact Checking in Information Retrieval

Finding correct information has been also studied in other domains, specifically in information retrieval. Several recent studies have tried to determine correct information from inconsistent information [36]–[38]. Yin et al. presented TruthFinder, a general framework for fact validation, that utilizes the relationships between websites and their information [36], and Zhao et al. proposed a new truth-finding method designed to address numerical data [38]. While they also focused on the truth-finding problem, they only consider structured data and did not include unstructured texts. Thus, those approaches cannot be used to find inconsistencies in open web information. Zhang *et al.* proposed a method for extracting trustworthy information from unstructured data [37]. However, their focus was on a special case of unstructured text for answering specific questions, rather than handling general unstructured texts. Dong et al. first presented an approach to identifying inconsistencies in cybersecurity related information, specifically vulnerable software names and vulnerable versions [8].

Algorithm 1 The Identification of Malware Family Name

```
Input: Malware full name, name
   Output: Malware family name, family
 1 platforms \leftarrow [w32, win32, linux, android, osx, ...]
 2 \text{ types} \leftarrow [\text{troj, ransom, backdoor, worm, } \dots]
 3 \ variants \leftarrow [A-z],
 4 malware \leftarrow [mirai, shylock, conficker, ...]
 5 \ tokens \leftarrow Tokenize(name, '.|/|-')
 6 if tokens.length = 2 then
      if tokens[0] \in types then
 8
         family \leftarrow tokens[1]
                                                      // (T/F)
      else if tokens[0] \in platforms then
 9
         family \leftarrow tokens[1]
10
                                                          (P/F)
      else if tokens[1] \in variants then
11
          family \leftarrow tokens[0]
12
                                                          (F/V)
      else if tokens[0], tokens[1] \in malware then
13
          family \leftarrow tokens[0]
                                                          (F/F)
14
15 else if tokens.length = 3 then
16
      if tokens[0] \in types then
17
         if tokens[2] \in variants then
18
            family \leftarrow tokens[1]
                                                  // (T/F/V)
      else if tokens[0] \in platforms then
19
20
         if tokens[2] \in variants then
            family \leftarrow tokens[1]
21
                                                  // (P/F/V)
22 if family = \emptyset then
      family \leftarrow name
23
```

However, they targeted only one relation-type, and dealt with entities that were proper nouns or followed a somewhat fixed format, and thus their approach was quite limited. Consequently, the previous work could not compare the entities composed of unstructured text, which makes it impossible to find inconsistencies between the entities. In contrast, our work provides an inconsistency checking system that could handle entities composed of unstructured text by addressing a language specific issue (i.e., similar meaning but different words) and a malware domain specific issue (i.e., malware aliases).

VII. CONCLUSION

Most CTI projects focus on how to extract and analyze open source information for categorizing and labeling information, as well as deriving inferences that extend threat intelligence beyond the collected elements. However, far less attention has been invested in techniques to ensure the consistency and accuracy of the raw information extracted from the source material. In this paper, we present a novel inconsistency checking system, GapFinder, which is capable of analyzing the structured relations that are extracted from a range of free-form cybersecurity sources. Using a large set of text-mined malware reports from malware-focused sites, our work finds that there exist a range of syntactic and semantic inconsistencies that hinder real-world CTI production. These inconsistencies result not just from the natural difference among groups, but from their reporting nomenclature, level of detail, and factual

understanding. Indeed, simply the sources chosen and the length of the data collection can result in a different factual understanding of a given malware. We believe that future CTI studies will benefit significantly from systems such as GapFinder, as it automates data reliability verification.

APPENDIX THE ALGORITHM FOR IDENTIFICATION OF MALWARE FAMILY NAME

Here, we describe a heuristic algorithm for identifying a malware family name, family, when a malware full name, name, is given, as shown in Algorithm 1. The algorithm first initializes dictionary variables that are used for looking up the malware properties (lines 1 to 4). Next, the input name is tokenized by the delimiters '.', '\', and '-' (line 5), which are used to add malware properties such as target platform, and type in malware names. Then, we derive a malware family name from the input name based on the following observation. AV vendors follow a somewhat unified order of naming malware: target platform (P) is placed first, followed by malware type (T), family name (F), and variant version (V). And, there are some patterns in the malware full name depending on the number of tokens. For example, when the first token is one of the malware types, a family name is commonly located in the second token (lines 7 to 8).

REFERENCES

- E. Agichtein and L. Gravano, "Snowball: Extracting relations from large plain-text collections," in *Proc. 5th ACM Conf. Digit. Libraries*. New York, NY, USA: ACM, 2000, pp. 85–94.
- [2] S. Brin, "Extracting patterns and relations from the world wide Web," in *Proc. Int. Workshop World Wide Web Databases*. Berlin, Germany: Springer, 1998.
- [3] O. Catakoglu, M. Balduzzi, and D. Balzarotti, "Automatic extraction of indicators of compromise for Web applications," in *Proc. 25th Int. Conf.* World Wide Web (WWW), 2016, pp. 333–343.
- [4] A. X. Chang and C. D. Manning, "SUTime: A library for recognizing and normalizing time expressions," in *Proc. LREC*, 2012, pp. 3735–3740.
- [5] O. Deshpande et al., "Building, maintaining, and using knowledge bases: A report from the trenches," in Proc. Int. Conf. Manage. Data (SIGMOD), 2013, pp. 1209–1220.
- [6] X. L. Dong, L. Berti-Equille, and D. Srivastava, "Integrating conflicting data: The role of source dependence," *Proc. VLDB Endowment*, vol. 2, no. 1, pp. 550–561, Aug. 2009.
- [7] X. L. Dong, E. Gabrilovich, K. Murphy, V. Dang, W. Horn, C. Lugaresi, S. Sun, and W. Zhang, "Knowledge-based trust: Estimating the trustworthiness of Web sources," *Proc. VLDB Endowment*, vol. 8, no. 9, pp. 938–949, Feb. 2015.
- [8] Y. Dong, W. Guo, Y. Chen, X. Xing, Y. Zhang, and G. Wang, "Towards the detection of inconsistencies in public security vulnerability reports," in *Proc. 28th USENIX Secur. Symp. (USENIX Secur.)*, 2019, pp. 869–885.
- [9] F-Secure. Conficker. Accessed: Jun. 22, 2020. [Online]. Available: https://blog.f-secure.com/what-weve-learned-from-10-years-of-the-conficker-mystery/
- [10] J. R. Finkel, T. Grenager, and C. Manning, "Incorporating non-local information into information extraction systems by Gibbs sampling," in *Proc. 43rd Annu. Meeting Assoc. Comput. Linguistics (ACL)*, 2005, pp. 363–370.
- [11] FIRST. Common Vulnerability Scoring System. Accessed: Jun. 22, 2020. [Online]. Available: https://www.first.org/cvss/
- [12] A. Galland, S. Abiteboul, A. Marian, and P. Senellart, "Corroborating information from disagreeing views," in *Proc. 3rd ACM Int. Conf. Web Search Data Mining (WSDM)*. New York, NY, USA: ACM, 2010, pp. 131–140.

- [13] A. Gandomi and M. Haider, "Beyond the hype: Big data concepts, methods, and analytics," *Int. J. Inf. Manage.*, vol. 35, no. 2, pp. 137–144, Apr. 2015.
- [14] J. A. Hartigan and M. A. Wong, "Algorithm AS 136: A k-means clustering algorithm," *Appl. Statist.*, vol. 28, no. 1, pp. 100–108, 1979.
- [15] M. A. Hearst, "Automatic acquisition of hyponyms from large text corpora," in *Proc. 14th Conf. Comput. Linguistics*, vol. 2, 1992, pp. 539–545.
- [16] G. Husari, E. Al-Shaer, M. Ahmed, B. Chu, and X. Niu, "TTPDrill: Automatic and accurate extraction of threat actions from unstructured text of CTI sources," in *Proc. 33rd Annu. Comput. Secur. Appl. Conf.* New York, NY, USA: ACM, Dec. 2017, pp. 103–115.
- [17] E. Hutchins, M. Cloppert, and R. Amin, "Intelligence-driven computer network defense informed by analysis of adversary campaigns and intrusion kill chains," *Leading Issues Inf. Warfare Secur. Res.*, vol. 1, no. 1, p. 80, 2011.
- [18] C. L. Jones, R. A. Bridges, K. M. T. Huffer, and J. R. Goodall, "Towards a relation extraction framework for cyber-security concepts," in *Proc.* 10th Annu. Cyber Inf. Secur. Res. Conf. (CISR). New York, NY, USA: ACM, 2015, p. 11.
- [19] A. Joshi, R. Lal, T. Finin, and A. Joshi, "Extracting cybersecurity related linked data from text," in *Proc. IEEE 7th Int. Conf. Semantic Comput.*, Sep. 2013, pp. 252–259.
- [20] Q. Le and T. Mikolov, "Distributed representations of sentences and documents," in *Proc. Int. Conf. Mach. Learn.*, 2014, pp. 1188–1196.
- [21] X. Liao, K. Yuan, X. Wang, Z. Li, L. Xing, and R. Beyah, "Acing the IOC game: Toward automatic discovery and analysis of open-source cyber threat intelligence," in *Proc. ACM SIGSAC Conf. Comput. Commun. Secur.* New York, NY, USA: ACM, Oct. 2016, pp. 755–766.
- [22] N. McNeil, R. A. Bridges, M. D. Iannacone, B. Czejdo, N. Perez, and J. R. Goodall, "PACE: Pattern accurate computationally efficient bootstrapping for timely discovery of cyber-security concepts," in *Proc. 12th Int. Conf. Mach. Learn. Appl.*, vol. 2, Dec. 2013, pp. 60–65.
- [23] T. Mikolov, K. Chen, G. Corrado, and J. Dean, "Efficient estimation of word representations in vector space," 2013, arXiv:1301.3781. [Online]. Available: http://arxiv.org/abs/1301.3781
- [24] M. Mintz, S. Bills, R. Snow, and D. Jurafsky, "Distant supervision for relation extraction without labeled data," in *Proc. Joint Conf. 47th Annu. Meeting ACL 4th Int. Joint Conf. Natural Lang. Process. AFNLP-ACL-IJCNLP*, vol. 2, 2009, pp. 1003–1011.
- [25] NJCCIC. Dyre. Accessed: Jun. 22, 2020. [Online]. Available: https://www.cyber.nj.gov/threat-profiles/trojan-variants/dyre
- [26] D. Roth and W.-T. Yih, "Global inference for entity and relation identification via a linear programming formulation," in *Introduction to Statistical Relational Learning*. 2007, pp. 553–580. [Online]. Available: https://www.cs.umd.edu/srl-book/
- [27] P. J. Rousseeuw, "Silhouettes: A graphical aid to the interpretation and validation of cluster analysis," *J. Comput. Appl. Math.*, vol. 20, pp. 53–65, Nov. 1987.
- [28] C. Sabottke, O. Suciu, and T. Dumitraş, "Vulnerability disclosure in the age of social media: Exploiting Twitter for predicting real-world exploits," in *Proc. 24th USENIX Secur. Symp. (USENIX Secur.)*, 2015, pp. 1041–1056.
- [29] SecurityIntelligence. Merchant of Fraud Returns: Shylock Polymorphic Financial Malware Infections on the Rise. Accessed: Jun. 22, 2020. [Online]. Available: https://securityintelligence.com/merchant-of-fraud-returns-shylock-polymorphic-financial-malware-infections-on-the-rise/
- [30] J. Shin, S. Wu, F. Wang, C. De Sa, C. Zhang, and C. Ré, "Incremental knowledge base construction using deepdive," in *Proc. VLDB Endow*ment Int. Conf. Very Large Data Bases, vol. 8. Bethesda, MD, USA: National Institutes of Health, 2015, p. 1310.
- [31] M. Surdeanu and M. Ciaramita, "Robust information extraction with perceptrons," in *Proc. NIST Autom. Content Extraction Workshop (ACE)*, 2007, pp. 1–24.
- [32] M. Surdeanu, D. McClosky, M. R. Smith, A. Gusev, and C. D. Manning, "Customizing an information extraction system to a new domain," in Proc. ACL Workshop Relational Models Semantics. Stroudsburg, PA, USA: Association for Computational Linguistics, 2011, pp. 2–10.
- [33] Symantec. Ramnit. Accessed: Apr. 2, 2019. [Online]. Available: https://www.symantec.com/security-center/writeup/2010-011922-2056-99
- [34] L. Yao, S. Riedel, and A. McCallum, "Collective cross-document relation extraction without labelled data," in *Proc. Conf. Empirical Methods Natural Lang. Process.* Stroudsburg, PA, USA: Association for Computational Linguistics, 2010, pp. 1013–1023.

- [35] A. Yates, M. Cafarella, M. Banko, O. Etzioni, M. Broadhead, and S. Soderland, "TextRunner: Open information extraction on the Web," in Proc. Hum. Lang. Technol., Annu. Conf. North Amer. Chapter Assoc. Comput. Linguistics, Demonstrations XX (NAACL), 2007, pp. 25–26.
- [36] X. Yin, J. Han, and P. S. Yu, "Truth discovery with multiple conflicting information providers on the Web," *IEEE Trans. Knowl. Data Eng.*, vol. 20, no. 6, pp. 796–808, Jun. 2008.
- [37] H. Zhang, Y. Li, F. Ma, J. Gao, and L. Su, "TextTruth: An unsupervised approach to discover trustworthy information from multi-sourced text data," in *Proc. 24th ACM SIGKDD Int. Conf. Knowl. Discovery Data Mining*, Jul. 2018, pp. 2729–2737.
- [38] B. Zhao and J. Han, "A probabilistic model for estimating real-valued truth from conflicting sources," *Proc. QDB*, 2012, pp. 1–7.
- [39] B. Zhao, B. I. P. Rubinstein, J. Gemmell, and J. Han, "A Bayesian approach to discovering truth from conflicting sources for data integration," *Proc. VLDB Endowment*, vol. 5, no. 6, pp. 550–561, Feb. 2012.
- [40] Z. Zhu and T. Dumitras, "FeatureSmith: Automatically engineering features for malware detection by mining the security literature," in *Proc. ACM SIGSAC Conf. Comput. Commun. Secur.* New York, NY, USA: ACM, Oct. 2016, pp. 767–778.



Hyeonseong Jo received the B.S. degree in computer engineering from Ajou University, South Korea, and the M.S. degree in information security from KAIST, where he is currently pursuing the Ph.D. degree with the Department of Information Security, working with Dr. S. Shin with the NSS Lab. His research interests include SDN security and cyber threat intelligence.



Phillip Porras received the M.S. degree in computer science from the University of California, Santa Barbara, CA, USA, in 1992. He is currently an SRI Fellow and the Program Director of the Internet Security Group, SRI's Computer Science Laboratory, Menlo Park, CA. He has participated on numerous program committees and editorial boards, and participates on multiple commercial company technical advisory boards. He continues to publish and conduct technology development on numerous topics, including intrusion detection and alarm cor-

relation, privacy, malware analytics, active and software defined networks, and wireless security.



Vinod Yegneswaran received the A.B. degree from the University of California, Berkeley, CA, USA, in 2000, and the Ph.D. degree from the University of Wisconsin, Madison, WI, USA, in 2006, in computer science. He is currently a Senior Computer Scientist with SRI International, Menlo Park, CA, and pursuing advanced research in network and systems security. His current research interests include SDN security, malware analysis, and anti-censorship technologies. He has served on several NSF panels and program committees of security and networking

conferences, including the IEEE Security and Privacy Symposium.



Jinwoo Kim received the B.S. degree in computer science and engineering from Chungnam National University and the M.S degree from the Graduate School of Information Security, KAIST, where he is currently pursuing the Ph.D. degree with the School of Electrical Engineering. His research topics mainly focus on software defined networking (SDN) security, designing a network security system, and an applied network theory.



Seungwon Shin (Member, IEEE) received the B.S. and M.S. degrees in electrical and computer engineering from KAIST and the Ph.D. degree in computer engineering from the Electrical and Computer Engineering Department, Texas A&M University. Before joining KAIST, he has spent nine years at industry, where he devised several mission critical networking systems. He is currently an Associate Professor with the School of Electrical Engineering, KAIST. His research interests span the areas of SDN security, IoT security, and Botnet analysis/detection.