## RESEARCH REPORT

# Integration of Temporal and Ordinal Information During Serial Interception Sequence Learning

Eric W. Gobel, Daniel J. Sanchez, and Paul J. Reber Northwestern University

The expression of expert motor skills typically involves learning to perform a precisely timed sequence of movements. Research examining incidental sequence learning has relied on a perceptually cued task that gives participants exposure to repeating motor sequences but does not require timing of responses for accuracy. In the 1st experiment, a novel perceptual-motor sequence learning task was used, and learning a precisely timed cued sequence of motor actions was shown to occur without explicit instruction. Participants learned a repeating sequence through practice and showed sequence-specific knowledge via a performance decrement when switched to an unfamiliar sequence. In the 2nd experiment, the integration of representation of action order and timing sequence knowledge was examined. When either action order or timing sequence information was selectively disrupted, performance was reduced to levels similar to completely novel sequences. Unlike prior sequence-learning research that has found timing information to be secondary to learning action sequences, when the task demands require accurate action and timing information, an integrated representation of these types of information is acquired. These results provide the first evidence for incidental learning of fully integrated action and timing sequence information in the absence of an independent representation of action order and suggest that this integrative mechanism may play a material role in the acquisition of complex motor skills.

Keywords: sequence learning, implicit memory, timing, integration, motor control

Every year, millions of fans watch professional baseball players swinging a narrow wooden stick at a small, rapidly moving ball. Successfully making contact requires executing a complex and precisely timed sequence of motor actions. Once a pitch is initiated, the batter must estimate the speed and trajectory of the ball in order to properly time the swinging of the bat such that it will intercept the ball as it passes over the plate. Mistiming the swing by just a few milliseconds can be the difference between a towering homerun and a weak foul ball. Proper timing of the swing to the pitched ball requires that the timing between every component movement of the swing be executed precisely and consistently.

This article was published Online First March 21, 2011.

Eric W. Gobel and Paul J. Reber, Interdepartmental Neuroscience Program and Department of Psychology, Northwestern University; Daniel J. Sanchez, Department of Psychology, Northwestern University.

This research was supported by the National Institutes of Health Training Grant T32 NS047987 awarded to Eric W. Gobel from the National Institute of Neurological Disease and Stroke and was partially supported by a Research Grant from the University Research Grants Committee at Northwestern University. The authors would like to acknowledge Michael Ziessler for insightful comments during the review of the article and the game designers at RedOctane/Harmonix (Guitar Hero, Rock Band) and Konami (Dance Dance Revolution) for inspiration in design of the interface to the SISI task

Correspondence concerning this article should be addressed to Paul J. Reber, Department of Psychology, Northwestern University, 2029 Sheridan Road, Evanston, IL 60208. E-mail: preber@northwestern.edu

Much of the job of the pitcher is to unexpectedly vary the delivery speed of the pitch to attempt to disrupt this precisely timed sequence of motor actions (e.g., a devastatingly slow change-up following a scorching fastball). How such a precisely timed sequence of motor actions is learned and represented in the human brain is not well understood. In fact, despite having extensive expertise, professional baseball players are not necessarily effective at explaining and improving their swing, as evidenced by the need for hitting coaches and immense amounts of regular practice. The relative unavailability of explicit knowledge of the swing suggests that implicit learning mechanisms are likely to be critical for acquisition of these precisely timed motor sequences.

Prior studies of implicit learning of perceptual-motor sequences have relied heavily on the serial reaction time (SRT) task paradigm (e.g., Nissen & Bullemer, 1987; Robertson, 2007). In this paradigm, participants respond to a perceptual cue appearing in one of four locations by pressing the corresponding key as quickly as possible. Unbeknownst to the participants, the order of cue locations follows a repeating sequence, evoking a repeating sequence of motor responses. With practice, reaction times decrease. Sequence-specific learning for the repeating sequence is shown by an increase in reaction time when the order of cue locations is changed to no longer follow the repeating sequence.

The SRT task is based on making responses as quickly as possible. Recently, we reported a novel serial interception sequence learning (SISL) task (Sanchez, Gobel, & Reber, 2010) that extends the SRT task to require precisely timed motor responses to intercept moving cues, which move vertically upward from the

bottom of the screen toward a marked target zone (see Figure 1). The corresponding motor response must be timed to coincide with the cue intercepting its target, making precise timing essential to successful task performance. Rather than reaction time or error magnitude, the key dependent variable describing performance is the binary accuracy of the response (correct/incorrect). A correct response is defined as pressing the single key that corresponds to the target being crossed by the cue. To enable participants to make responses separated by short intervals (e.g., as little as 350 ms, less than typical in the SRT), multiple cues are always moving concurrently on the screen, allowing for future responses to be anticipated and planned. These task demands better capture real-world skills in which responses are not made as soon as possible but are timed to relevant cues in the environment. During practice with the SISL task, participants are cued to make responses following a repeating sequence without being informed about the existence of the repeating sequence, just as in the SRT. Timing information can be embedded into the sequences, and learning in this task appears to frequently occur without awareness in healthy participants (Sanchez et al., 2010).

The SISL task combines the SRT with elements of tracking tasks that have also been used to examine learning of spatiotemporal motor sequences (Shea, Wulf, Whitacre, & Park, 2001; Wulf & Schmidt, 1997; but see Perruchet, Chambaron, & Ferrel-Chapus, 2003). When a repeating sequence of target locations to be tracked is embedded, implicit learning is observed via faster execution (Shea, Park, & Braden, 2006) and decreased error (Boyd & Winstein, 2004) during repeated than during random movement sequences. Separate scoring of spatial and temporal accuracy can attempt to separately assess learning and performance of these two aspects in tracking tasks (e.g., Boyd & Winstein, 2004). However,

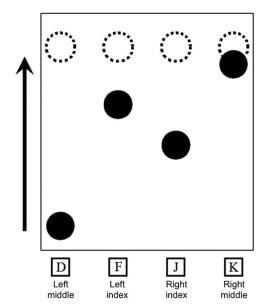


Figure 1. The SISL paradigm. Four dashed rings, or targets, are assigned to the four motor responses (keys D, F, J, and K pressed with the left middle, left index, right index, and right middle fingers, respectively) and remain stationary on the screen. Filled circles, or cues, scroll upward on the screen at a constant speed. Participants press the corresponding key when a cue is centered within a target.

because the learned order (spatial locations) and timing sequences cannot be manipulated independently due to biomechanical and task-related constraints, the contribution of timing to sequence learning is difficult to assess in these tracking tasks.

To test how well integrated the learning of action and timing sequences is, the repeating sequence of actions to be learned and timing intervals between them can be separately manipulated in the SISL task. Prior research with the SRT task (O'Reilly, McCarthy, Capizzi, & Nobre, 2008; Shin & Ivry, 2002) has found some evidence for partial integration. In O'Reilly et al. (2008), changing the intertrial timing led to only some loss of performance, indicating partial transfer of ordinal sequence knowledge. Shin and Ivry (2002) also found evidence for significant but incomplete disruption of performance when the timing pattern correlated with the learned action sequence was changed or shifted. Both studies provide evidence for integration of order and timing, because the best performance occurred with the correlated practiced sequence. However, partial transfer of ordinal sequence knowledge indicates that there was an independent representation of cue order information, so this integration was not complete. Those studies did not find evidence for independent learning of the timing sequence—that is, learning of a response rhythm, independent of any ordinal sequence of response locations. Salidis (2001) found reliable implicit learning of a timing sequence using a single-button reaction time task, but as there was only one response, it is unclear if rhythm was represented independent of response locations. However, because the SRT task requires immediate reaction to a cue rather than precise timing of the motor response, the aforementioned studies may have been unable to fully estimate the degree to which timing information is learned and integrated into perceptual-motor action sequences when they require precisely timed responses.

In Experiment 1, sequence-specific learning is shown to occur with the SISL task for a repeating sequence of cues without an embedded timing pattern. Sanchez et al. (2010) demonstrated sequence learning in the SISL task with such a pattern. This experiment shows that sequence learning is seen in this task with constant intertrial timing. In Experiment 2, after training, the order and timing dimensions were separately manipulated to determine if knowledge of order and correlated timing are represented separately from each other or integrated into a common representation. Sequence-specific improved performance in the SISL task may be supported by separate representations supporting selection of the next action and planning a precisely timed motor response. These representations may be fully independent or may show partial integration along with an independent ordinal representation (e.g., O'Reilly et al., 2008; Shin & Ivry, 2002). Alternatively, because the SISL task incorporates the learning of timing together with action order, the representation of sequence knowledge may depend on fully integrated action and timing information.

#### **Experiment 1**

## Method

**Participants.** Participants were randomly selected from the introductory psychology participant pool at Northwestern University. All 63 participants (38 female, 25 male) gave informed consent and received course credit for their participation in the

study. Nine (seven female, two male) were excluded from analysis due to inability to perform the task (overall correct trials less than 51%), and one female participant's data were lost due to computer failure, leaving 53 participants (30 female, 23 male).

**Procedure.** The display, as shown in Figure 1, consisted of four unfilled, dashed gold rings ("targets") of 1-cm diameter, centered on a horizontal 20 cm from the bottom of the screen on a 17-inch (43.18-cm) monitor. At the bottom of the screen were filled blue circles ("cues") of the same size as the targets, lined up vertically beneath the targets. From left to right, the targets were assigned to the D, F, J, and K keys, corresponding to the left middle, left index, right index, and right middle fingers, respectively. Participants were seated at an approximate viewing distance of 50-60 cm.

SISL task. Participants were instructed to press the corresponding key when a cue was centered in its target. When the task began, one cue initially started scrolling straight up toward one of the four targets near the top of the screen. Additional cues soon began to scroll concurrently so that there were always three other on-screen cues moving toward the targets.

Cues scrolled at a constant velocity of 10 cm/s, from the bottom to the top of the screen (a distance of 25 cm) in 2.5 s, reaching their targets in 2.0 s. Each trial, defined as the passage of a cue through its target, was separated by an intertrial interval (ITI) of 500 ms. When any keypress response (correct or incorrect) was made, the corresponding dashed gold target briefly flashed bright green as visual feedback. To avoid ambiguity in assigning responses to trials, we scored a response as correct if the appropriate key was pressed for the cue closest to the target zone at that time. Incorrect keys, multiple responses, and nonresponses were counted as errors.

Participants completed a total of 1,440 trials with self-terminated breaks after every 480 trials (4 min, 15 s). Performance was scored as percentage correct in blocks of 60 trials (24 blocks). For 21 of these blocks, the cues followed a 12-item second-order conditional (SOC) repeating sequence. A SOC sequence contains balanced item and first-order conditional frequency, ensuring that each possible transition occurs exactly once, as recommended in Reed and Johnson (1994) for the SRT task. Half of the participants trained with the sequence *F-J-F-K-D-J-D-K-J-K-F-D* and the other half with *K-J-F-K-F-J-D-F-D-K-D-J*, where the letters refer to the appropriate keypress responses. On Blocks 7, 15, and 23, cues followed an unfamiliar pseudorandom order constructed by randomly ordering a set of 15 novel 12-item SOC sequences for each participant.

Explicit recognition test. After training, participants performed a recognition test for explicit knowledge of the repeating sequence. For this test, participants were shown five 12-item SOC sequences (performing the SISL task during display): the practiced sequence and four novel foils. After each sequence, participants were asked to rate their confidence, on a scale of 1 to 100, that they had practiced that sequence during the task (1 = sequence was novel, 50 = unsure, 100 = sequence was encountered during training). The same five sequences were presented in a random order for each participant. An explicit recognition score was calculated for each participant as the rating given to the practiced sequence minus the average of the four foils (positive scores reflect recognition).

Free recall test. After the recognition test, participants were informed that there had been a repeating sequence, and they were

asked to reproduce the sequence. The screen was shown with the four targets but no cues, and participants were asked to press the keys in the order of the repeating sequence. The targets flashed green as the corresponding keys were pressed. Participants were encouraged (but not required) to continue until they had pressed 12 keys. Their responses were scored by identifying the longest matching subsequence to the target sequence. To control for baseline recall performance, we also scored the recalled sequence for the longest matching subsequence to the four foils (explicit sequence knowledge is reflected as a longer matching subsequence to the target than the foils).

#### Results

Learning during SISL practice is shown by significant drops in performance observed in all three periods where the cues no longer followed the repeating sequence (Figure 2). Participants made significantly fewer correct responses during these pseudorandom blocks than during the repeating sequence blocks immediately before and after (averaged together), reflecting sequence-specific learning, M = 4.21 additional errors (SD = 4.41), averaged across all assessments, t(52) = 6.95, p < .001; for each assessment, in order, t(52) = 3.93, t(52) = 4.99, t(52) = 4.80, all ps < .001. There was no significant difference in these learning scores across the assessments, F(2, 104) = 0.27, p = .77, suggesting that most of the sequence-specific learning took place during the first 8 blocks (4 min, 15 s).

The average recognition score, M=12.9 (SD=26.4), was reliably greater than zero, t(52)=3.56, p<.001, d=.49, indicating that participants had some explicit recognition knowledge of the repeating sequence. Likewise, the average recall score for the repeating sequence was 4.62 items (SD=1.82), slightly but reliably higher than the match to the foils, M=3.70 items (SD=0.59), t(52)=3.54, p<.001, d=.68. By both measures, participants exhibited some explicit sequence knowledge. How-

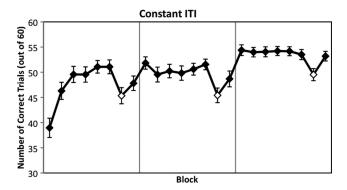


Figure 2. Performance and implicit learning with a constant 500-ms intertrial interval (ITI). Performance was assessed by the number of correct trials out of 60 for each block, with repeating sequence blocks shown as filled diamonds and pseudorandom order blocks as open diamonds. The number of correct trials for each pseudorandom block was compared with the mean of its flanking blocks to find the decrease in performance when switching from the repeating sequence to a pseudorandom cue order, an index of implicit learning of the sequence. Participants performed significantly worse during the pseudorandom blocks, both overall and for each run. Error bars represent standard errors.

ever, regression analyses found that the training sequence used (of two) and recognition score did not reliably predict the amount of implicit learning (whole-model  $r^2=.011$ ,  $t{\rm s}<1.00$  for both predictors), nor did training sequence and recall score (whole-model  $r^2=.013$ ,  $t{\rm s}<1.00$ ). Furthermore, participants scoring below the mean on either recognition (n=21) or recall (n=21) exhibited reliable implicit learning, t(20)=3.49 and t(20)=5.26, respectively, both  $p{\rm s}<.002$ , suggesting that SISL task performance was not dependent on explicit sequence knowledge.

#### Discussion

In Experiment 1, significant learning of a repeating sequence was exhibited during SISL task performance with cues spaced by a constant ITI (no sequential intertrial timing information). Sequence-specific learning was reflected in better performance (fewer errors) during the trained sequence than during a pseudorandom order of cues. Although some participants developed some explicit sequence knowledge (as in the SRT, e.g., Reber & Squire, 1994; Willingham, Greely, & Bardone, 1993), explicit scores did not predict implicit learning, and participants with minimal explicit knowledge exhibited reliable learning (as in Sanchez et al., 2010).

A second experiment examined the effect of manipulating the embedded timing and/or order information within the sequence. Because successful SISL task performance requires precise timing of motor responses, we predicted that knowledge of the pattern of timing intervals between optimal responses should improve task performance. Participants learned an order of responses along with a correlated pattern of ITIs, and transfer to conditions that selectively modified the order or timing information was assessed.

# Experiment 2

## Method

**Participants.** Participants were randomly selected from the introductory psychology participant pool at Northwestern University. All 20 participants (eight female, 12 male) gave informed consent and received course credit for their participation in the study.

**Procedure.** The SISL task was similar to Experiment 1, with participants instructed to respond to vertically moving cues as they crossed the target zone at the top of the screen. The cues followed a repeating 12-item SOC sequence for the majority of training, using the same repeating orders as in Experiment 1. However, half of the ITIs were 350 ms and half were 700 ms in a fixed pattern for example,  $F_{350}J_{700}F_{700}K_{350}D_{350}J_{700}D_{350}K_{700}J_{700}K_{350}F_{350}D_{700}$ (where the subscripted numbers indicate the time in milliseconds between trials). The timing sequence was constrained such that the same interval could not occur more than twice in a row. The velocity of cue movement was constant and identical to that in Experiment 1 (10 cm/s). Differences in timing were visible on the screen as differing distances between the cues as they moved vertically up the screen, similar to a music roll on a player piano. Participants performed 1,440 total trials during training, scored as 24 blocks of 60 trials. During Blocks 7, 15, and 23, cues followed a pseudorandom order (novel SOC sequences as in Experiment 1, but with embedded timing intervals opposite to the training pattern-that is, long and short intervals were swapped, which also changed the vertical spacing between given stimuli). Participants had a self-terminated break after every 480 trials.

Immediately after training, a transfer test was administered that contained four conditions manipulating the order and timing information of the learned sequence. The cues followed either the same order as the training pattern or a pseudorandom order (using a set of 20 novel 12-item SOC sequences, randomly ordered for each participant). Timing was either identical to or opposite to the training pattern. Therefore, the four conditions were (a) sequenced (S; practiced order and practiced timing); (b) same order (SO; practiced order and opposite timing); (c) same timing (ST; pseudorandom order and practiced timing); and (d) pseudorandom (R; pseudorandom order and opposite timing). Each participant completed all four conditions in a random order twice, giving two blocks (120 trials) of each condition.

After the transfer test, all participants performed both the recognition and recall tests of explicit sequence knowledge, as in Experiment 1. Timing information was removed from the recognition test (targets and foils were presented with a constant 500 ms ITI). During the recall test, participants were required to continue until 12 keys were pressed.

#### **Results**

During the training runs of the SISL task, participants learned the repeating sequence (see Figure 3). Sequence-specific learning was exhibited by reliably fewer correct trials in each pseudorandom block than the mean of its flanking repeating sequence blocks (M=7.86, SD=5.81), t(19)=6.05, p<.001; in order of assessment, t(19)=2.65, p=.016; t(19)=5.04, p<.001; t(19)=5.56, p<.001. There was a marginal trend for the amount of learning expressed to be higher for the second assessment than for the first, t(19)=2.01, p=.059, suggesting much but not all of the sequence-specific learning occurred prior to the first assessment.

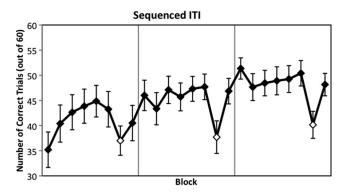


Figure 3. Performance and implicit learning during training with a correlated pattern of intertrial intervals (ITIs). Performance was assessed by the number of correct trials out of 60 for each block, with blocks containing the repeating sequence shown as filled diamonds and pseudorandom blocks (pseudorandom order with opposite timing) as open diamonds. Participants showed significant implicit learning, both overall and in all three runs, as shown by the performance reduction during the pseudorandom blocks compared with the flanking repeating sequence blocks. Error bars represent standard errors.

The effect of changing the timing and order of the repeating cues during the transfer test was assessed with a 2 × 2 withinsubjects analysis of variance on the number of correct trials. There were significant main effects of order, F(1, 19) = 10.03, p = .005,  $\eta_p^2 = .35$ , and timing, F(1, 19) = 9.60, p = .006,  $\eta_p^2 = .34$ , and a significant Order × Timing interaction, F(1, 19) = 15.87, p = .001,  $\eta_p^2 = .46$ , reflecting the fact that performance was best when neither the order nor the timing was changed (Figure 4). All three effects are driven by performance during the repeating sequence condition being superior to the three transfer conditions, ts(19) > 4.05,  $ps \le .001$ . No significant differences were found between any of the transfer conditions, F(2, 38) = 0.34, p = .71.

The average recognition score (M = 6.70, SD = 22.3) was not significantly greater than zero, t(19) = 1.34, p = .20, suggesting poor recognition memory for the practiced sequence (but this may have been influenced by the removal of timing information). The average recall score for the repeating sequence (M = 4.85 items, SD = 1.79) was slightly but reliably higher than the match to the foils (M = 3.86, SD = 0.59), t(19) = 2.13, p = .047, d = .74.However, regression analyses found that the training sequence used (of two) and recognition score did not reliably predict the amount of implicit learning, whole-model  $r^2 = .092$ , ts < 1.00 for both predictors, nor did training sequence and recall score, wholemodel  $r^2 = .075$ , t(17) = 1.16 for sequence and t(17) = -0.31 for recall. Furthermore, the subset of participants who scored fewer or the same number of consecutive matches to the practiced sequence than to the foils (n = 7) showed reliable implicit learning, t(6) =3.06, p = .022, suggesting that explicit sequence knowledge did not entirely support performance.

#### Discussion

After learning a repeating sequence with a timing pattern embedded within the order of motor actions, participants did not show any transfer of sequence knowledge when the order was selectively disrupted (with timing maintained), suggesting that participants did not form an independent representation of the timing

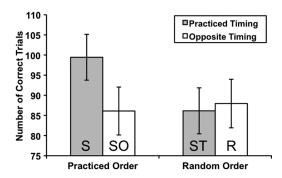


Figure 4. Performance during the transfer test. After implicitly learning the practiced sequence, participants executed the task in four conditions: sequenced (S; practiced order and practiced timing); same order (SO; practiced order and opposite timing); same timing (ST; pseudorandom order and practiced timing); and pseudorandom (R; pseudorandom order and opposite timing). Performance (number of correct trials out of 120) during the S condition was significantly better than for the other three conditions (SO, ST, and R), none of which significantly differed from each other. Error bars represent standard errors.

pattern. More notably, simply changing the intertrial timing also led to performance levels similar to SISL task performance with a completely novel cue order and timing sequence, indicating that an independent representation of the ordinal sequence also was not formed. This failure to transfer sequence knowledge to either of the altered conditions suggests that the sequence knowledge representation is based on fully integrated timing and order information. The inability to transfer the integrated representation to conditions where it could be partially useful indicates that the sequence knowledge obtained was specific and inflexible.

#### **General Discussion**

In both experiments, participants exhibited robust learning of perceptual-motor sequences within the SISL task, whether the cues were spaced with a constant ITI (Experiment 1) or with an embedded timing pattern (Experiment 2). A significant performance improvement was found that was specific for the practiced repeating sequence. As in many previous reports of perceptual-motor sequence learning tasks with healthy participants (e.g., Willingham et al., 1993), some explicit sequence knowledge was obtained during training. However, explicit scores did not predict implicit learning, and participants who exhibited very poor explicit sequence knowledge also showed reliable improvement in performance, suggesting that the learning was implicit, as in Sanchez et al. (2010).

In Experiment 2, when the repeating sequence of actions was embedded with a specific pattern of timing intervals, participants did not exhibit any evidence of transfer to sequences of the same order with different timing or sequences with the same timing pattern and a random order of responses. The lack of transfer in the SO condition—suggesting the absence of an independent ordinal representation—contrasts with previous research using the SRT task (O'Reilly et al., 2008; Shin & Ivry, 2002), which found partial transfer when timing information was changed but cue order was maintained. Our results indicate that when precise timing is necessary for task performance, sequence learning depends on a fully integrated representation of sequential action and interaction timing information. Shin and Ivry (2002) also found that phase shifting the temporal sequence impaired performance to some degree, demonstrating relational learning of the two sequences in their research as well. Although we did not examine the effect of phase shifting the two sequences with the SISL task, this technique could provide another test for the existence of separate time and order representations—for example, through savings in relearning, although the current results argue against this.

The difference between the previous results and our current findings likely emerges from differing task demands. In the SRT task, the motor response is initiated as quickly as possible in response to cue appearance. To make an interception response in the SISL task, it is necessary to identify the velocity of the moving cue and its distance from the target zone and then plan the motor response with precise timing to complete the action as the cue crosses the zone. By making response timing integral to successful task performance, it appears that timing information becomes fully integrated with the representation of the repeating action sequence. A possible mechanism of temporal integration with order selection would be if short sequences of responses, perhaps two to three responses separated by the shorter intervals, were learned as

"chunks" for motor planning purposes (e.g., "performance units" in Graybiel, 1998). Therefore, changing the inter-item timing might make the same response order unrecognizable as known chunks to the motor system, resulting in baseline-level performance.

It should also be noted that because multiple scrolling cues are visible simultaneously during the SISL task, the embedded timing information is reflected in the visual pattern of the cues as different intercue vertical spacing. The change in visuospatial information during the transfer conditions allows for the possibility that the failure to transfer sequence knowledge to the SO condition indicates some dependency on the visuospatial cuing details. The current results do not rule out this alternate hypothesis, but studies with visual and response mapping manipulations in the SRT task suggest that response-based learning within the motor system plays a major role in perceptual-motor sequence learning (Willingham, 1999; Willingham, Wells, Farrell, & Stemwedel, 2000). Observing the same pattern of results with a slightly modified SISL paradigm, such that only one cue is visible at any given time (thus, participants are able to plan a response to only a single cue at any time) would indicate that integration is not due to the visuospatial pattern of stimulus presentation. However, many complex motor skills are guided by visual information and feedback, and future research may indicate that visual information is also integrated into the representation of sequential motor action plan-

The integration of information among representations of action order and timing here poses some questions about the neural basis of perceptual-motor sequence learning. Prior studies with the SRT task have suggested that the medial temporal lobe memory system (supporting explicit memory) is not necessary for sequence learning (Nissen & Bullemer, 1987; Reber & Squire, 1994, 1998). Rather, this learning may depend on corticostriatal connections between the basal ganglia and motor cortical regions (e.g., Doyon, Penhune, & Ungerleider, 2003). Patients with Parkinson's disease demonstrate impaired implicit motor sequence learning (Jackson, Jackson, Harrison, Henderson, & Kennard, 1995), likely due to dysfunction in the basal ganglia, although this deficit might occur only when stimuli are spatially compatible with responses (Werheid, Ziessler, Nattkemper, & von Cramon, 2003). Neuroimaging studies of the SRT task have reported learning-related activity increases in the basal ganglia (especially the putamen), the supplementary motor area (SMA), and other motor areas of the frontal cortex (Bischoff-Grethe, Goedert, Willingham, & Grafton, 2004; Grafton, Hazeltine, & Ivry, 1995; Poldrack et al., 2005; Rauch et al., 1997; Willingham, Salidis, & Gabrieli, 2002). These corticostriatal circuits have been more directly linked with action selection and initiation than with timing (Grahn, Parkinson, & Owen, 2009). The current results suggest either that timing information is integrated into the representation of action sequences in these circuits (e.g., via chunking) or that timing information from another brain region (e.g., the cerebellum) is integrated in a convergence zone, such as a cortical area involved in motor control with connections to both the basal ganglia and the cerebellum (e.g., the SMA).

Familiar sequences of motor actions that are used in everyday life frequently depend on accurate timing between movements. This is clear in expertly trained sequential behaviors such as sports and music performance, which are explicitly guided at first but

gradually become automatic through practice, and also in more basic processes such as walking and speaking. The results reported here show that when timing is intrinsic to the task—as is the case with most real-life motor skills—timing is tightly integrated with order in the learned sequence representation. Thus, examining sequential motor learning with the SISL task, which makes timing intrinsic to performance, may provide better insight into the learning mechanisms and neural systems supporting skilled motor performance than simpler cue—response reaction time tasks. Although our finding—that disrupting timing leaves participants unable to apply their sequence knowledge of the repeating sequence—may seem surprising based on prior SRT work, it would probably not be surprising to a baseball player such as Hall of Fame pitcher Warren Spahn, who said, "Hitting is timing. Pitching is upsetting timing."

### References

- Bischoff-Grethe, A., Goedert, K. M., Willingham, D. T., & Grafton, S. T. (2004). Neural substrates of response-based sequence learning using fMRI. *Journal of Cognitive Neuroscience*, 16, 127–138. doi:10.1162/089892904322755610
- Boyd, L. A., & Winstein, C. J. (2004). Cerebellar stroke impairs temporal but not spatial accuracy during implicit motor learning. *Neurorehabilitation and Neural Repair*, 18, 134–143. doi:10.1177/ 0888439004269072
- Doyon, J., Penhune, V., & Ungerleider, L. G. (2003). Distinct contribution of the cortico-striatal and cortico-cerebellar systems to motor skill learning. *Neuropsychologia*, 41, 252–262. doi:10.1016/S0028-3932(02) 00158-6
- Grafton, S. T., Hazeltine, E., & Ivry, R. (1995). Functional mapping of sequence learning in normal humans. *Journal of Cognitive Neurosci*ence, 7, 497–510. doi:10.1162/jocn.1995.7.4.497
- Grahn, J. A., Parkinson, J. A., & Owen, A. M. (2009). The role of the basal ganglia in learning and memory: Neuropsychological studies. *Behavioral Brain Research*, 199, 53–60. doi:10.1016/j.bbr.2008.11.020
- Graybiel, A. M. (1998). Basal ganglia and chunking of action repertoires. *Neurobiology of Learning and Memory*, 70, 119–136. doi:10.1006/nlme.1998.3843
- Jackson, G. M., Jackson, S. R., Harrison, J., Henderson, L., & Kennard, C. (1995). Serial reaction time learning and Parkinson's disease: Evidence for a procedural learning deficit. *Neuropsychologia*, 33, 577–593. doi: 10.1016/0028-3932(95)00010-Z
- Nissen, M. J., & Bullemer, P. (1987). Attentional requirements of learning: Evidence from performance measures. *Cognitive Psychology*, *19*, 1–32. doi:10.1016/0010-0285(87)90002-8
- O'Reilly, J. X., McCarthy, K. J., Capizzi, M., & Nobre, A. C. (2008). Acquisition of the temporal and ordinal structure of movement sequences in incidental learning. *Journal of Neurophysiology*, 99, 2731–2735. doi:10.1152/jn.01141.2007
- Perruchet, P., Chambaron, S., & Ferrel-Chapus, C. (2003). Learning from implicit learning literature: Comment on Shea, Wulf, Whitacre, and Park (2001). Quarterly Journal of Experimental Psychology: Human Experimental Psychology, 56A, 769–778. doi:10.1080/02724980244000657
- Poldrack, R. A., Sabb, F. W., Foerde, K., Tom, S. M., Asarnow, R. F., Bookheimer, S. Y., & Knowlton, B. J. (2005). The neural correlates of motor skill automaticity. *Journal of Neuroscience*, 25, 5356–5364. doi:10.1523/JNEUROSCI.3880-04.2005
- Rauch, S. L., Whalen, P. J., Savage, C. R., Curran, T., Kendrick, A., Brown, H. D., & Rosen, B. R. (1997). Striatal recruitment during an implicit sequence learning task as measured by functional magnetic resonance imaging. *Human Brain Mapping*, 5, 124–132. doi:10.1002/(SICI)1097-0193(1997)5:2>124::AID-HBM6<3.0.CO;2-5</p>
- Reber, P. J., & Squire, L. R. (1994). Parallel brain systems for learning

- with and without awareness. Learning & Memory, 1, 217–229. doi: 10.1101/lm.1.4.217
- Reber, P. J., & Squire, L. R. (1998). Encapsulation of implicit and explicit memory in sequence learning. *Journal of Cognitive Neuroscience*, 10, 248–263. doi:10.1162/089892998562681
- Reed, J., & Johnson, P. (1994). Assessing implicit learning with indirect tests: Determining what is learned about sequence structure. *Journal of Experimental Psychology: Learning, Memory, and Cognition*, 20, 585–594. doi:10.1037/0278-7393.20.3.585
- Robertson, E. M. (2007). The serial reaction time task: Implicit motor skill learning? *Journal of Neuroscience*, 27, 10073–10075. doi:10.1523/JNEUROSCI.2747-07.2007
- Salidis, J. (2001). Nonconscious temporal cognition: Learning rhythms implicitly. *Memory & Cognition*, 29, 1111–1119. doi:10.3758/ BF03206380
- Sanchez, D. J., Gobel, E. W., & Reber, P. J. (2010). Performing the unexplainable: Implicit task performance reveals individually reliable sequence learning without explicit knowledge. *Psychonomic Bulletin & Review*, 17, 790–796. doi:10.3758/PBR.17.6.790
- Shea, C. H., Park, J., & Braden, H. W. (2006). Age-related effects in sequential motor learning. *Physical Therapy*, 86, 478–488.
- Shea, C. H., Wulf, G., Whitacre, C. A., & Park, J. (2001). Surfing the implicit wave. Quarterly Journal of Experimental Psychology: Human Experimental Psychology, 54A, 841–862. doi:10.1080/ 02724980042000381
- Shin, J. C., & Ivry, R. B. (2002). Concurrent learning of temporal and

- spatial sequences. *Journal of Experimental Psychology: Learning, Memory, and Cognition*, 28, 445–457. doi:10.1037/0278-7393.28.3.445
- Werheid, K., Ziessler, M., Nattkemper, D., & von Cramon, D. Y. (2003). Sequence learning in Parkinson's disease: The effect of spatial stimulus-response compatibility. *Brain and Cognition*, 52, 239–249. doi:10.1016/S0278-2626(03)00076-9
- Willingham, D. B. (1999). Implicit motor sequence learning is not purely perceptual. *Memory & Cognition*, 27, 561–572. doi:10.3758/ BF03211549
- Willingham, D. B., Greeley, T., & Bardone, A. M. (1993). Dissociation in a serial response time task using a recognition measure: Comment on Perruchet and Amorim (1992). *Journal of Experimental Psychology: Learning, Memory, and Cognition, 19*, 1424–1430. doi:10.1037/0278-7393.19.6.1424
- Willingham, D. B., Salidis, J., & Gabrieli, J. D. E. (2002). Direct comparison of neural systems mediating conscious and unconscious skill learning. *Journal of Neurophysiology*, 88, 1451–1460.
- Willingham, D. B., Wells, L. A., Farrell, J. M., & Stemwedel, M. E. (2000). Implicit motor sequence learning is represented in response locations. *Memory & Cognition*, 28, 366–375. doi:10.3758/BF03198552
- Wulf, G., & Schmidt, R. A. (1997). Variability of practice and implicit motor learning. *Journal of Experimental Psychology: Learning, Mem*ory, and Cognition, 23, 987–1006. doi:10.1037/0278-7393.23.4.987

Received January 12, 2010
Revision received October 6, 2010
Accepted October 7, 2010

#### **Online First Publication**

APA-published journal articles are now available Online First in the PsycARTICLES database. Electronic versions of journal articles will be accessible prior to the print publication, expediting access to the latest peer-reviewed research.

All PsycARTICLES institutional customers, individual APA PsycNET® database package subscribers, and individual journal subscribers may now search these records as an added benefit. Online First Publication (OFP) records can be released within as little as 30 days of acceptance and transfer into production, and are marked to indicate the posting status, allowing researchers to quickly and easily discover the latest literature. OFP articles will be the version of record; the articles have gone through the full production cycle except for assignment to an issue and pagination. After a journal issue's print publication, OFP records will be replaced with the final published article to reflect the final status and bibliographic information.